






Perennial



Sky Main



Pink Clematis






Pink Heart Scallops



White-on-White Queen Vine



Rose Mini



Medium Blue Blossom



Red Words


Petunia Painter's Watercolor Swirl



White Bees



Rose Sparkler



Brick POParazzi

©2024 RILEY BLAKE DESIGNS AND JILL FINLEY

2

Perennial



Black Main



Blue Clematis



C15422-BLUE 100

Blue Heart Scallops



Sky Queen Vine



Clover Mini




Cornflower Floret




Lake Blue Sparkler

m Flower 🏶 Delphinium eranium 🗱 Sun Coreopsis Dayl to Aluga 2 sus Willing Dayling C15426-BLACK Sur Coreopsis (ammo at) ø nuinithabo 🦉 Delphinum



1/8" Black Gingham





Black Texture


AVAILABLE OCTOBER 2024 | LAST CALL - MAY 1, 2024

©2024 RILEY BLAKE DESIGNS AND JILL FINLEY

Perennial




Green Main



Green Clematis




White Sage



Red Heart Scallops



Black Queen Vine







Black Mini



Celery Sparkler



Green Words



C730-BLACK

Black-on-White Blossom

Clover Bees



Black Floret

©2024 RILEY BLAKE DESIGNS AND JILL FINLEY

AVAILABLE OCTOBER 2024 | LAST CALL - MAY 1, 2024

Perennial

Perennial Panel



Perennial Panel (15 panels per bolt)

Scaled to 36% | Actual Size is 24" x 43"

Garden Tote by Jill Finley





estimated **requirements**

(1) P15428-PANEL Perennial Panel

Additional Fabrics

1/2 Yard C15420-GREEN Main


1 Yard C15423-MIST Sage

1/2 Yard C15421-BLUE Clematis (Binding)



Perennial

Sewing Bee Sew Along by Jill Finley



Quilt Size 64" x 78"

estimated requirements

(1) P15428-PANEL Perennial Panel
(1) FQ-15420-24 Fat Quarter Bundle
Additional Fabrics
1/8 Yard C805-SUNSHINE POParazzi
3/4 Yard C15424-BLACK Queen Vine
3 1/2 Yards C15424-WHITE Queen Vine (Background)
5/8 Yard C15422-BLUE Heart Scallops (Binding)
2 Yards WB640-DENIM Dapple Dot (Backing)



When you purchase the fabrics and pattern for this quilt, you'll be eligible to purchase one digitallyprinted quilt top to finish and hang in your store.

Pre-order the P112-SEWINGBEE Quilt Pattern



Pre-order the

Jill says, "In the past, a "Bee" was a group effort-community coming together to help each other get a big project done. Women often gathered to work on their sewing and share their lives in a positive way. I love this idea. While we may gather in different ways now, we can still come together to encourage, motivate, and support one another in a project.

This is why I have named this quilt, "Sewing Bee." I look forward to the community we can build while creating a beautiful quilt."

Sew Along: Every week for 12 weeks, Jill will teach a new block style. The sew along will kick off on January 6, 2025. Videos will be shared on the Jillily Studio website (jillilystudio.com) and on YouTube (youtube.com/@jillilystudio).



Wild Honey by Jill Finley

estimated **requirements**

(1) P15428-PANEL Perennial Panel

(1) FQ-15420-24 Fat Quarter Bundle

Additional Fabrics

3/4 Yard C15424-BLACK Queen Vine

3 1/2 Yards C15424-WHITE Queen Vine (Background)

1/2 Yard C15426-RED Words (Binding)

1 7/8 Yards WB640-BLACK Dapple Dot (Backing)



Pre-order the P112-WILDHONEY Quilt Pattern



Quilt Size 60" x 60"



Gracious Grove by Jill Finley



Quilt Size 74" x 74"

Argyle Avenue by Jill Finley



estimated **requirements**

- (1) FQ-15420-24 Fat Quarter Bundle Additional Fabrics
- 2 Yards C15425-CLOVER Mini
- _
- 2 1/8 Yards C15420-BLACK Main
- 3 1/2 Yards C15424-WHITE Queen Vine (Background)
- 5/8 Yard C15424-BLACK Queen Vine (Binding)
- 2 1/3 Yards WB660-RED Swiss Dot (Backing)

Notions Needed/Suggested

Jillily Studio Applique Set (P112-APPLIQUESET) Jillily Studio Maker Paper (P112-PAPER) Jillily Studio Press It Pad (ST-37644) 1/4" Bias Tape Maker





estimated **requirements**

1/4 Yard of Each
C15420-GREEN Main
C15421-GREEN Clematis
C15424-BLACK Queen Vine
C15425-BLACK Mini
C15425-CLOVER Mini

- C15426-BLACK Words
- C15427-CLOVER Bees

Additional Fabrics

- 1 Yard C15420-BLACK Main
- 1 1/4 Yards C15425-CLOVER Mini
- 1 7/8 Yards C15424-WHITE Queen Vine (Background)
- 1 1/4 Yards C15427-BLACK Bees (Includes Binding)

1 7/8 Yards WB640-BLACK Dapple Dot (Backing)

Notions Needed/Suggested

25 Yards Black Mini Ric Rac

Pre-order the P112-ARGYLE Quilt Pattern



Quilt Size 57" x 73"

Perennial

Splash of Stars by Jill Finley



estimated **requirements**

(1) 10-15420-42 10" Stacker

Additional Fabrics

- 1 1/2 Yards C15420-SKY Main
- 2 1/4 Yards C15424-WHITE Queen Vine (Background)
- 1 1/2 Yards C15427-BLACK Bees (Includes Binding)
- 2 Yards WB640-FROSTING Dapple Dot (Backing)

Notions Needed/Suggested

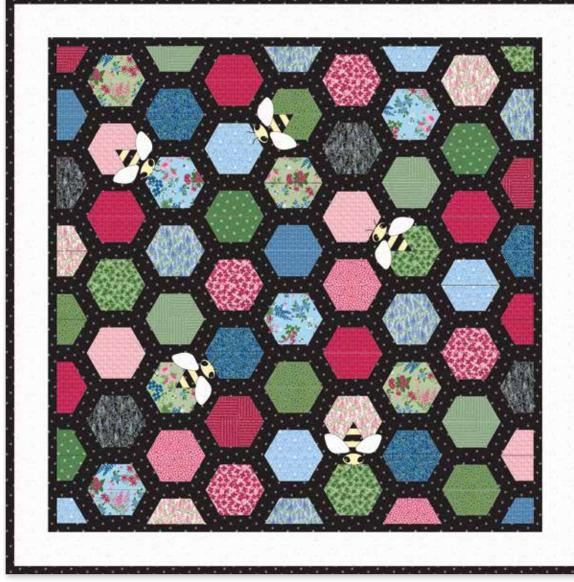
- Jillily Studio Maker Paper (P112-PAPER)
- Jillily Studio Duet Foundation Ruler (ST-36492)



Pre-order the P112-SPLASH Quilt Pattern

Quilt Size 64" x 64"

Sweet to the Soul by Jill Finley





Jillily Studio Applique Set (P112-APPLIQUESET) (Applique Bee's Wings and Head)



Pre-order the P112-SWEET Quilt Pattern



Quilt Size 68" x 68"



Due

Foundation Ruler

FOLD EDGE -

prepared foundatio ed on Maker Paper.

. PRESS: Place faker Paper

foundation on wrong side of fabric and press 2. FOLD: Place Fold Edge of Duet Ruler on lin

3. TRIM: Place Trim Edge of Duet Ruler on fabric against fold, Trim to 1/4". 4. ADD & STITCH: Place next section fabric RST and stitch against the fold Open paper and fabric and press.

5. REPEAT: PRESS. FOLD, TRIM, ADD & STITCH.

4

Notions by Jillily Studio

Duet Foundation Ruler

- Approximately 3" x 8"
- Made from high-quality acrylic
- Easy to follow instructions included on the ruler
- Two sides to this ruler one for folding and one for trimming
- Foundation piecing easier and faster without sewing through the paper
- Eliminates the need to remove paper from the stitches
- Reuse over and over!
- Works great with Jill's Maker Paper (P112-PAPER)
- Visit Jill's website to see it in action (www.jillilystudio.com)
- MOQ: sold in packs of 5

Available July 2024

ST-36492

Press It Pad

- 18" x 24" pressing pad
- 100% cotton
- Preserve the loft in your applique and embroidery
- Press and steam without flattening your work!
- Visit Jill's website to see this in action!
- MOQ: sold in packs of 5



Available July 2024



Applique Set



Available Now



Appli-Glue

Available Now



Poko A-Data

Poke-A-Dots Sticky Thimbles

Available Now



Quilter's Digit



Available Now
P112-QUILTERSDIGIT

Maker Paper

ALLEN TO A

Hex Angle Template Set

Starch Brush





Available Now





Available April 2024





Available Now

P112-STARCHBRUSH





About the Line



I am delighted to bring you my *Perennial* fabric collection. We recently built a new home, and for several seasons now, we have been working on the landscaping. Every Spring, I plant an assortment of new perennials. In a few years I will have blooms from thaw to frost. I just love perennials, don't you? They are so tenacious—year after year they come back to life after sleeping in freezing temperatures under a blanket of snow. It's amazing to watch the magic of nature recoloring the landscape with the greenery and blossoms of perennial plants.

It's something you can count on. Something that lasts. Something beautiful.

I can't wait to see the beautiful, lasting projects you make with this fabric collection.



precuts





Flat Fold Bundle 25 Yards





Rolie Polie 40 Pieces



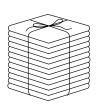


5-Inch Stacker 42 Pieces





10-Inch Stacker 42 Pieces



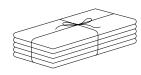


Fat Quarter Bundle 24 Pieces

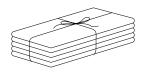
pre-order only

ADD ANY LAMINATE WITH 100 YARDS MINIMUM

PANEL IS INCLUDED IN CASE PACKS



1YD-15420G-9



1YD-15420S-9

CP10-15420-25



1YD-15420B-9









Black - 1-Yard Bundle 9 Pieces Green - 1-Yard Bundle 9 Pieces Sky - 1-Yard Bundle 9 Pieces 10-Yard Case Pack

15-Yard Case Pack

available October 2024 last call May 1, 2024

100% FINE COTTON · 43/44" WIDE · MADE IN KOREA



9646 South 500 West Sandy, UT 84070 888.768.8454 · 801.816.0540 www.rileyblakedesigns.com

©2024 Riley Blake Designs & Jill Finley

Machine Wash Cold No Chlorine Bleach Tumble Dry Low Remove Promptly Not Intended for Children's Sleepwear

The projects portrayed are virtual images. The look of the projects may differ with actual fabric.

The project virtual(s) shown may be different than the image shown on the pattern cover.

Approximate fabric requirements are listed to aid in estimating the amount of yardage to order and are subject to change.

Backing yardage is shown using the best use of fabric and may not be intended for directional fabric.